Advanced Breadcrumbs for Magento 2 User Guide




Table of Contents

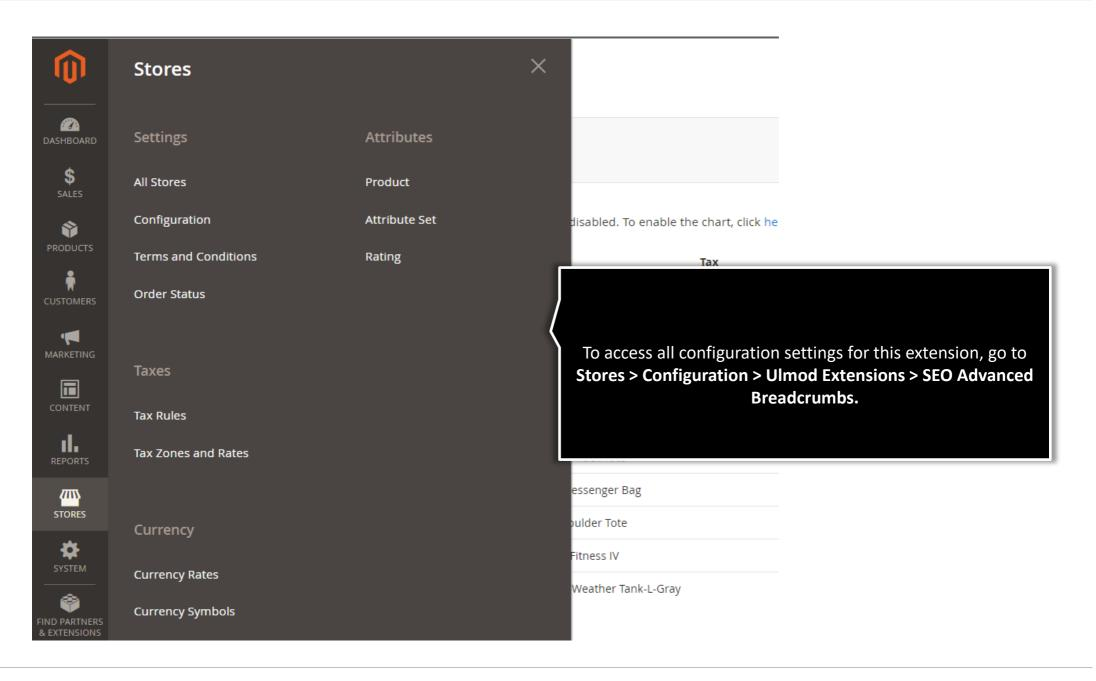
1. Advanced Breadcrumbs Configuration

- 1.1. Accessing the Extension Main Setting
- 1.2. Product Pages
- 1.3. Additional Pages

2. Advanced Breadcrumbs Management

- 2.1. Managing Breadcrumbs Priority for Category
- 3. Support

1.1. Accessing the Extension Main Settings





1.2. Product Pages

Set 'Yes' to enable the Advanced Breadcrumbs for product page and override the default Magento Breadcrumbs. **Enable For Product Page** Yes [store view] If 'Yes' the breadcrumbs will be added on the product page and override the default Magento breadcrumbs Specify the breadcrumbs type: • 'Default' to use the default Breadcrumbs Type Use Longest Magento breadcrumbs; [store view] • 'Use shortest' to activate the Use Category Priority For Breadcrumbs? shorten version of the No [store view] breadcrumbs; If 'Yes', the priority of the categories set under the MARKETING → • 'Use longest' to activate the SEO Advanced Breadcrumbs by Ulmod → Breadcrumbs full version of the breadcrumbs Priority for Category setting will be used to select the breadcrumbs **Enable Rich Snippets For Breadcrumbs**

If 'Yes' the structured data markup for breadcrumbs will be added

Set Use Category Priority For Breadcrumbs? Field to 'Yes', to use the priority of the categories to select the breadcrumbs.

Yes

[store view]

The breadcrumbs priority for categories can be set under the MARKETING -> SEO Advanced Breadcrumbs by Ulmod → Breadcrumbs Priority for Category setting. This functionality is useful when a product is assigned to multiple categories.

Enable Rich Snippets For Breadcrumbs: If 'Yes' the structured data markup for breadcrumbs will be added to the product page to show rich snippets for breadcrumbs in search results



1.3. Additional Pages

Set 'Yes' for each additional pages to enable the breadcrumb in the storefront or 'No' to disable

Breadcrumbs on Checkout Page

		Breadcrumbs on Customer Page	
Enable For Checkout Cart Page [store view]	Yes	ŭ	
	If 'Yes' the breadcrumbs will be adde		
		Enable For Create Page [store view]	Yes
Enable For Checkout Index Page [store view]	Yes		If 'Yes' the breadcrumbs will be added on the page
	If 'Yes' the breadcrumbs will be adde		
Fueble For Checkent Suggest Dage		Enable For Login Page [store view]	Yes
Enable For Checkout Success Page [store view]	Yes		If 'Yes' the breadcrumbs will be added on the page
	If 'Yes' the breadcrumbs will be adde		
		Enable For Confirmation Page [store view]	Yes
eadcrumbs For Contact Page			If 'Yes' the breadcrumbs will be added on the page
eadcidilibs For Contact Page			
		Enable For Log Out Page [store view]	No
Enable [store view]	Yes		If 'Yes' the breadcrumbs will be added on the page
	If 'Yes' the breadcrumbs will be adde		
		Enable For Set a New Password Page [store view]	Yes
eadcrumbs on Compare and Wishlist Page			If 'Yes' the breadcrumbs will be added on the page
eadcrambs on Compare and Wishnist Fage			
		Enable For Forgot Password Page [store view]	Yes
Enable For Compare Products Page [store view]	Yes		If 'Yes' the breadcrumbs will be added on the page
	If 'Yes' the breadcrumbs will be adde	Football Foo Bookhaard Barra	
		Enable For Dashboard Page [store view]	Yes
Enable For My Wish List Page [store view]	Yes		If 'Yes' the breadcrumbs will be added on the page
	If 'Yes' the breadcrumbs will be adde	- 11	
		Enable For Edit Information Page [store view]	Yes
Enable For Wish List Sharing Page [store view]	Yes		If "Yes' the breadcrumbs will be added on the page



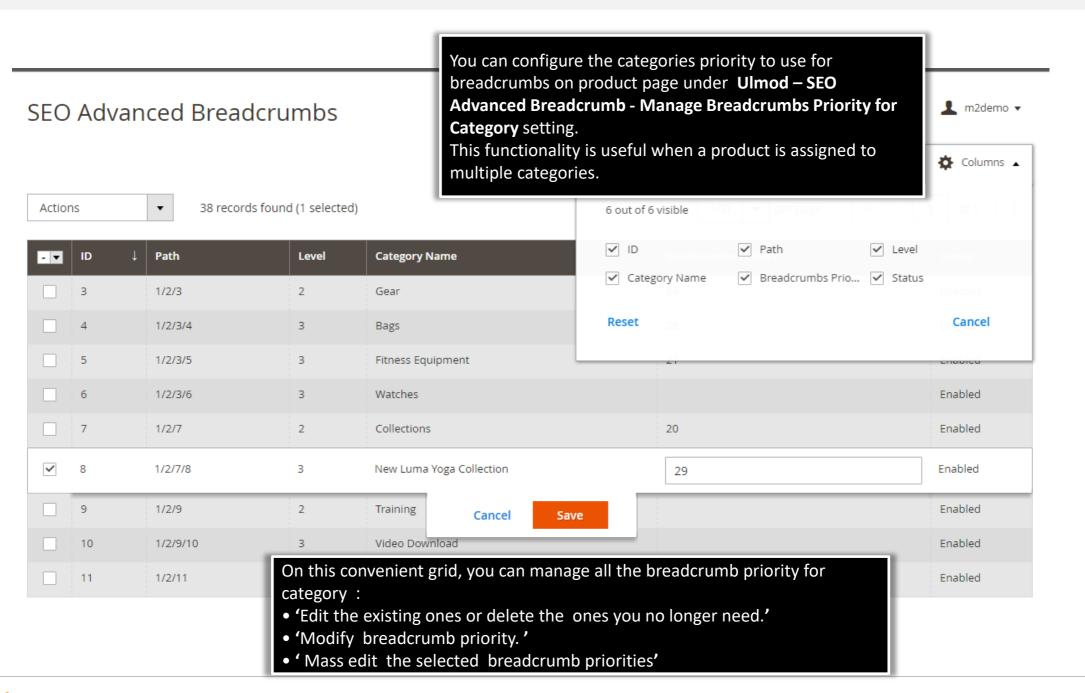
2. Advanced Breadcrumbs Management

Breadcrumb Priority for Category

The extension allows you to manage all the breadcrumb priority for category in the admin panel, on a clear and flexible interface.

To view, or modify breadcrumb priority for the category, please go to "Marketing → SEO Advanced Breadcrumbs by Ulmod → Breadcrumbs Priority for Category" A convenient grid displays all your priorities. Discover mass actions to manage your entries faster.

2.1. Managing Breadcrumb Priority for Category





3. Support

Need Help?

Ulmod Support team is always ready to assist you, no matter which part of the world you are in. If something does happen and you think you might be experiencing an issue or bug, please contact us via support@ulmod.com and we will help you out.

Got Questions?

Should you have any questions or feature suggestions, please contact us at: http://ulmod.com/contact/
Your feedback is absolutely welcome!